



for every welcome home

We are all about making every home a welcome home. In fact, we focus on the Every so that you can focus on the Welcome Home. We do that with • every door style • every order • every finish • every 1/16".



Vail MDF Monorail Silver • SW 7663







Designed by April Haggard, Haggard Home Photo by JakSnap

CHISWICK





Chiswick MDF 5-Piece Drawer Arctic
















Designed by April Haggard, Haggard Home | Photo by: JakSnap

SHELBY





Shelby MDF 5-Piece Drawer Arctic and Decorative Wood Hood finished in Nutmeg







1223232222

Designed by Jenni Jacobs, McGuire + Co. Kitchen & Bath





Designed by Forest Hudson, Oak Mountain Cabinetry - Kadco Homes



MONTEREY





Monterey MDF Moonlight





Designed by Mary Porzelt, Boston Kitchens

Monterey MDF 5-Piece Drawer Moonshadow • BM 1516











Designed by Lily Niemela, Pro Stock Kitchens - Builder: Silverline Inc.



HARTFORD RUSTIC





Hartford Rustic Maple Spanish Moss Chocolate and Waverly Maple Oyster Island





Designed by Steve Ruiz, French Quarter Facades



HAMILTON





Hamilton Maple 5-Piece Drawer Earl Grey and Arctic



Hamilton Maple 5-Piece Drawer Arctic and Island Spanish Moss Chocolate

eart Pierst



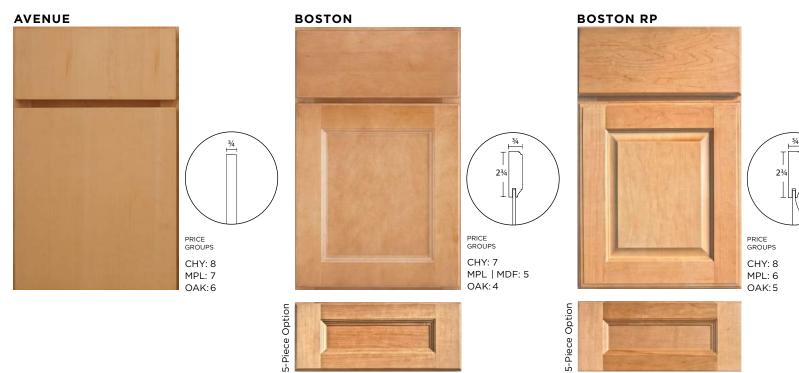




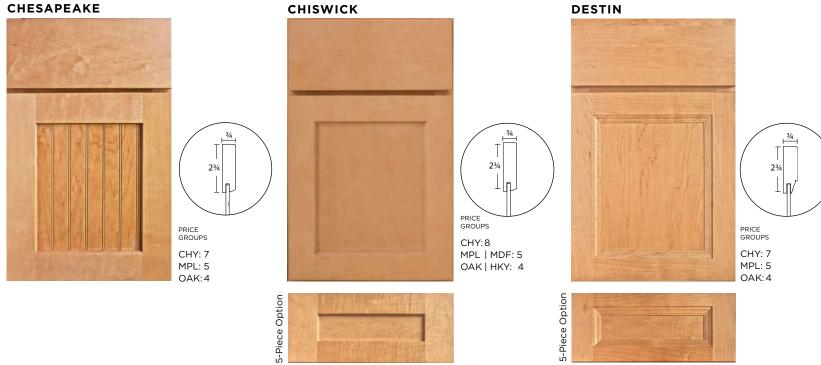
Designed by April Haggard, Haggard Home Photo by JakSnap


FULL OVERLAY STYLES

FOR A LOOK THAT IS TRANSITIONAL MODERN CONTEMPORARY











16

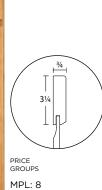
ē,

OMCH denotes wood species availability, oak, maple, cherry or hickory. See price book for available finishes.

Full Overlay Cabinetry - Full overlay doors offer a sleek, modern look. The doors and drawer fronts practically cover the cabinet face, with a 3/16" reveal of the frame between cabinets.





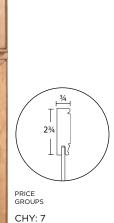


OAK: 7



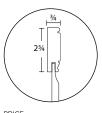






OAK:2





PRICE GROUPS CHY: 8 MPL: 6 OAK: 3



FULL OVERLAY STYLES

MADISON

MADISON ARCH

MADISON RUSTIC

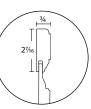
MADISON RUSTIC ARCH





PRICE GROUPS CHY: 9 MPL: 8





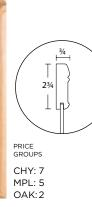
OAK | HKY: 7

PRICE GROUPS MPL: 8 OAK:7

MONTEREY

LEXINGTON









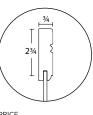
PHOENIX



3⁄4

2¾

⊥ln

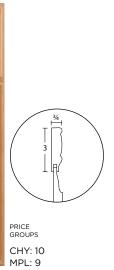


PRICE GROUPS CHY: 7 MPL: 5 OAK:2

OMCH denotes wood species availability, oak, maple, cherry, or hickory. See price book for available finishes.

PROVIDENCE









SONOMA

3⁄4 ΤΓ 2¾ lμ PRICE GROUPS CHY: 7

3⁄4

T

2¾

PRICE GROUPS

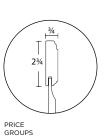
CHY: 7 MPL: 5

OAK:4

 $\lim_{n \to \infty} \frac{1}{n}$

MPL: 5 OAK | HKY: 4

SANTA FE RP



CHY: 8 MPL: 6 OAK: 5



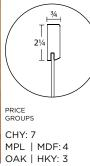
SHELBY

5-Piece Option



3⁄4 2¼ ⊥և PRICE GROUPS



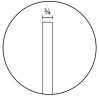






VAIL MDF





PRICE GROUPS MDF:4



FULL OVERLAY STYLES

3⁄4

WAVERLY



KNOW YOUR DOOR STYLE

Full Overlay Door Styles • a Quick Reference Guide

		Price Groups							5-Piece Drawer Front	
Door Style	Oak	Maple	Cheny	Hickon	MDF	Rustic O.	Rustic M.	Door Type	Standard Optic	40
Avenue	6	7	8					Slab		
Boston	4	5	7		5			Mortise/Tenon	•	
Boston Raised Panel	5	6	8					Mortise/Tenon	•	
Chesapeake	4	5	7					Mortise/Tenon		
Chiswick	4	5	8	4	5			Mortise/Tenon	•	
Destin	4	5	7					Mortise/Tenon	•	
Hamilton	4	5	7					Mortise/Tenon	•	
Hamilton Raised Panel	5	6	8					Mortise/Tenon	•	
Hartford	7	8	9			7	8	Mortise/Tenon	•	
Knoxville	2	5	7					Mitered	•	
Knoxville Raised Panel	3	6	8					Mitered	•	
Lexington	2	5	7					Mitered	•	
Madison/Madison Arch	7	8	9	7		7	8	Mortise/Tenon	•	
Monterey	4	5	8	4	5			Mortise/Tenon	•	
Phoenix	2	5	7					Mitered	•	
Providence		9	10					Mitered	•	
Santa Fe	4	5	7	4				Mortise/Tenon	•	
Santa Fe Raised Panel	5	6	8					Mortise/Tenon	•	
Shelby	3	4	7	3	4			Mortise/Tenon	•	
Sonoma	4	5	7					Mitered	•	
Vail					4			Slab		
Waverly	5	6	8	5				Mortise/Tenon	•	






Designed by Leigh Lomacz

1/2" OVERLAY STYLES

FOR A LOOK THAT IS TRADITIONAL CLASSIC



3/4

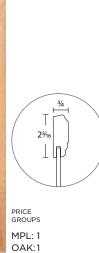
Τ

23/16

lη

BRADENTON

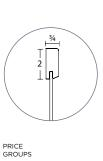






DEVON





PIMA RP



PRICE GROUPS MPL: 4 OAK:2

Devon Maple Oyster and Earl Grey Island

Builder: Harris Doyle Homes; Cabinets Installed: Alabama Cabinets | Photo by RKO Photograp



OMCH denotes wood species availability, oak, maple, cherry or hickory. See price book for available finishes.

1/2" Overlay Cabinetry - 1/2" overlay literally means that all the drawers and doors of a cabinet run will extend half an inch over the frame. This is a classic styling that offers a more traditional look showing more of the face frame, with a 1-1/4" reveal of the frame between cabinets.









MULLION DOORS

CREATE FOCAL POINTS AND HIGHLIGHT CABINETRY





Not Available in Avenue & Vail

DOUBLE X-LITE







Not Available in Avenue & Vail

SHAKER



Available in Chesapeake, Chiswick, Hartford, Hartford Rustic, Waverly

DOUBLE BOW



X-LITE



AVAILABLE: CHY MPL OAK

DOUBLE ARCH OAK

AVAILABLE: CHY MPL

X-Lite • Double X-Lite • Vesica • Double Bow • Double Arch Door Styles Available:


AVAILABLE:

CHY

MPL

OAK

Boston, Boston RP, Bradenton, Bradenton RP, Chiswick, Destin, Devon, Hamilton, Hamilton RP, Hartford, Hartford Rustic, Shelby, Sonoma, Knoxville, Knoxville RP, Madison, Madison Rustic, Monterey, Phoenix, Pima RP, Providence, Waverly



Boston MDF 5 Piece Arctic

STAIN FINISHES

WF Cabinetry offers a beautiful palette of stained finishes that enhance the natural character and grain of the wood species.


MAPLE	CHERRY	OAK	H I C K O R Y
WheatHazelnut	Wheat Hazelnut	Wheat Hazelnut	Wheat Hazelnut
Honey Sienna	Honey Sienna	Honey Sienna	Honey Sienna
Ginger Mink	Ginger Mink	Ginger Mink	Ginger Mink
Rose' Pumice	Rose' Pumice	Rose' Pumice	Rose' Pumice
Nutmeg Earl Grey	Nutmeg Earl Grey	Nutmeg Earl Grey	Nutmeg Earl Grey
Kodiak Java	Kodiak Java	Kodiak Java	Kodiak Java

HAND-WIPED GLAZE ON STAIN

Glazing is an artistic, hand finished process that adds depth and dimension to stains and paints. This technique uses a special finish glaze that is applied over the entire stained or painted surface then hand wiped to give it a subtle hued finish creating hang-up of varying tones in detail areas. Our stain glazes include chocolate, a dark brown glaze and shadow, a black glaze.

CHERRY

MAPLE





Chocolate


























Kodiak Shadow Honey Chocolate Hazelnut Shadow



Honey Shadow

Pumice Chocolate



Ginger Shadow Mink Shadow Pumice Shadow

Nutmeg Chocolate Earl Grey Shadow



HEIRLOOM STAIN FINISHES

The Heirloom procedure gives the illusion of time worn stained and painted cabinets. Prior to finishing, doors and drawer fronts receive random hand-applied distress marks, corner and edge over-sanding and rub through. This finish technique will differ from one door to the next, giving each a unique look.

MAPLE



Wheat Chocolate Nutmeg Chocolate Kodiak Shadow



Honey Chocolate Nutmeg Shadow



Pumice Chocolate

Honey Shadow





Earl Grey Shadow



Ginger Shadow Mink Shadow



Rose' Shadow



Spanish Moss Chocolate





Wheat Chocolate Nutmeg Chocolate Kodiak Shadow




Honey Chocolate Nutmeg Shadow Pumice Chocolate



Honey Shadow







Ginger Shadow Mink Shadow



OAK



Wheat Chocolate Rose' Shadow

Kodiak Shadow



Honey Chocolate Hazelnut Shadow Pumice Chocolate





Ginger Shadow

Pumice Shadow





Mink Shadow



Nutmeg Chocolate Mahogany Shadow



Nutmeg Shadow



Ginger Chocolate Sienna Shadow





PAINT FINISHES

Select a paint for your entire kitchen, or choose it as an accent color for an island or a cook center. Various shades of white and neutral colors are popular for full kitchens, while intense colors tend to be selected for accent pieces. WF Cabinetry offers an attractive palette of fashionable and classic colors along with our YourColor™ Custom Paint Matching program to create endless options to match any preference.

MAPLE

Polar Oyster Arctic Willow Opal Marengo

Champagne



Moonlight

Quick Silver



Caviar







OAK



Malibu





Chiswick MDF Moonlight Designed by Leigh Lomacz



Actual product colors may vary from those shown. For actual finish samples, contact your WF Cabinetry dealer or representative. See price book for available door styles.

HAND-WIPED GLAZE ON PAINT

Glazing is an artistic, hand finished process that adds depth and dimension to stains and paints. This technique uses a special finish glaze that is applied over the entire stained or painted surface then hand wiped to give it a subtle hued finish creating hang-up of varying tones in detail areas. Our paint glazes range in color from white (frost) to grey (slate) and dark brown (chocolate) to black (shadow).

MAPLE OAK Polar Sand Champagne Oyster Sand Gunpowder Polar Sand Champagne Oyster Sand Layka Shadow Sand Sand Frost Polar Chocolate Polar Chocolate Oyster Slate Gunpowder Oyster Slate Champagne Champagne Caviar Sand Chocolate Chocolate Chocolate Arctic Sand Tiffany Frost Oyster Malibu Shadow Arctic Sand Tiffany Frost Oyster Chocolate Chocolate Oyster Shadow Willow Frost Arctic Tiffany Sand Layka Shadow Arctic Tiffany Sand Chocolate Chocolate Opal Sand Quick Silver Willow Frost Caviar Sand Opal Sand Quick Silver Willow Frost Frost Chocolate Opal Chocolate Quick Silver Willow Caviar Slate Opal Chocolate Quick Silver Marengo Chocolate Shadow Chocolate Chocolate Moonlight Sand Oyster Frost Moonlight Sand Marengo Shadow Oyster Frost Gunpowder Chocolate

Actual product colors may vary from those shown. For actual finish samples, contact your WF Cabinetry dealer or representative. See price book for available door styles.

BRUSHED GLAZES

Shadow

Brushed finishes are an all over hand wiped glaze with subtle brush strokes applied on the entire door, drawer and cabinet frame. The brushed glaze provides a unique appearance to each piece and will vary from one surface to the next.

MAPLE Polar Slate Opal Shadow Tiffany Frost Oyster Slate Marengo Caviar Frost Chocolate Polar Chocolate Tiffany Slate Champagne Oyster Marengo Caviar Slate Chocolate Slate Shadow Polar Shadow Champagne Quick Silver Gunpowder Oyster Shadow Chocolate Frost Frost Arctic Slate Champagne Quick Silver Willow Frost Gunpowder Shadow Slate Chocolate Quick Silver Arctic Chocolate Moonlight Sand Willow Gunpowder Chocolate Chocolate Shadow Arctic Shadow Moonlight Slate Quick Silver Willow Shadow Layka Frost Shadow Opal Chocolate Moonlight Oyster Frost Marengo Frost Layka Shadow



Designed by Cristine Wilson, Margaret Woodcraft, Inc. Photo by: Hardik Patel, Sai Photography



Actual product colors may vary from those shown. For actual finish samples, contact your WF Cabinetry dealer or representative. See price book for available door styles.

HEIRLOOM PAINTS

The Heirloom procedure gives the illusion of time worn stained and painted cabinets. Prior to finishing, doors and drawer fronts receive random hand-applied distress marks, corner and edge over-sanding and rub through. This finish technique will differ from one door to the next, giving each a unique look.



Gunpowder Chocolate Shadow

Actual product colors may vary from those shown. For actual finish samples, contact your WF Cabinetry dealer or representative. See price book for available door styles.

Shadow

HEIRLOOM PAINTS

ΟΑΚ



Moonlight Sand

Caviar Sand



Caviar

Chocolate

Quick Silver Willow Shadow Shadow

Gunpowder Chocolate



Gunpowder Shadow







FINISH SAMPLES

When designing your space, order a color block or door sample to see how your favorite finish looks on a specific type of wood.*



Actual product colors may vary from those shown. For actual finish samples, contact your WF Cabinetry dealer or representative. See price book for available door styles. * Please note that wood naturally expands and contracts with seasonal changes in temperature and humidity. As wood moves at joints, this movement will be more apparent with painted finishes than stained finishes and will look like a small fracture or seam at the joint. This is a natural characteristic of painted finishes on wood.

CUSTOM COLOR

Cabinets in the exact color of your dreams come to life with the WF Cabinetry YourColor[™] Custom Paint Program. Our custom color paint program lets you customize your cabinets to the precise color you envision. WF Cabinetry offers Sherwin-Williams[®] and Benjamin Moore[®] paint colors as a finish option.



FIND YOUR PAINT COLOR

Sherwin-Williams[®] - You can specify a color from a Sherwin-Williams Fan Deck, paint swatch, or use the Sherwin-Williams ColorSnap[®] app. Use the ColorSnap[®] Visualizer app on your computer or smartphone to capture the color of anything and convert it into its corresponding Sherwin-Williams[®] paint color. Try it on photos of your home for added confidence in your selection. WF Cabinetry will even make an optional sample door for your review (fee applies).

Benjamin Moore® - Specify a color from a Benjamin Moore fan deck or paint swatch.

SELECT YOUR DOOR STYLE AND WOOD SPECIES

Choose the maple or oak door style that fits your decor.

CREATE A STYLE OF YOUR OWN

Once you approve your paint color selection, place your cabinetry order. You will receive your cabinets ready for installation.





Destin Maple 5-Piece Drawer Arctic with Sherwin-William's Pewter Green SW 6208





I-BEAM BRACE



INSTALLATION RAIL



DOVETAIL DRAWER



BLUM[®] INTEGRATED SOFT-CLOSE HINGE



BLUM® FULL-ACCESS DRAWER GUIDE

CONSTRUCTION FEATURES

ELITE



All plywood construction

3/4" plywood veneer flush end panels with laminated natural maple wood grain interior • For paint - MDF veneer will be used

1/2" plywood I-beam

BLUM[®] Soft-close full-extension dual under mount drawer guide


BLUM[®] Soft-close integrated into the hinge cup, 110 degree opening, lifetime warranty

Adjustable 3/4" thick laminated plywood shelving, standard half depth of base cabinet

4" High drawer box with 4-3/4" Opening Height Full-length, four-sided 5/8" solid wood dovetail drawer with 3/16" plywood bottom

1/2" plywood veneer top and bottom with laminated natural maple wood grain interior

Full Overlay Doors Only





www.wfcabinetry.com 2212 Airport Blvd • Alexander City, AL 35010 • 800.846.2562

Actual product may vary from those shown in this catalog. WF Cabinetry reserves the right to change or modify cabinets as part of its ongoing product development. For more details, please see www.wfcabinetry.com or contact your designer.

Product photography and illustrations have been reproduced as accurately as printing technologies permit. To ensure highest satisfaction, we strongly recommend you view an actual sample for best color, wood grain, and finish representation. ©2021 WF Cabinetry - A Wellborn Forest Product. All rights reserved.



MKTDG-0821 ©2021 WF Cabinetry



PUZZLED ABOUT YOUR KITCHEN OR BATH RENOVATION?

Let the Consumers team of experts put all the pieces together for you like we've done for over 750,000 of your Long Island neighbors over the past 40 years.



258 COMMAC ROAD COPIAGUE 1250 SUNRISE HIGHWAY EAST MEADOW 2280 HEMPSTEAD TPK



FRANKLIN SQ. 600 FRANKLIN AVENUE PATCHOGUE 122 SUNRISE HIGHWAY SHOWROOM HOURS OPEN 7 DAYS A WEEK VISIT WEBSITE FOR HOURS



NOT RESPONSIBLE FOR TYPOGRAPHICAL ERRORS

SMI1020